# Reference Statistics for Applicants to U of C MD Program

**2021-22 Cycle** 



Dr. Remo Panaccione Page 1 8/18/22

# Part 1 – General Statistics

**Number of Submitted Applications: 1988** 

**Number of Complete Applications: 1784** 

**Number of Albertan Applicants: 1420** 

**Number of Non-Albertan Applicants: 364** 

Number of Files Closed for Missing Transcripts<sup>1</sup>: 60

Number of Files Closed for Unverified MCAT's: 56

Number of file Closed (other): 88

## **Cut Off Scores**

	Non -Albertans	Albertans
To Get Interview Offer <sup>2</sup>	107.97	103.22
To Get on Waitlist <sup>3</sup>	210.13	205.60
To Get an Initial Offer of Admission <sup>3</sup>	223.19	215.91

# Number of Applicants Left on Waitlist at end of Cycle

Albertans: 24

Non-Albertans: 6

#### Mean Scores at A Glance

	Matriculated Students	Successful Applicants	Unsuccessful Applicants	All Applicants
CARS	127.42	128.78	127.98	126.81
PSBB	127.59	128.69	128.47	127.03
BBFL	128.02	128.77	128.64	127.43
CPBS	126.42	128.82	128.43	125.68
MCAT 2015 Total	510.74	512.46	507.57	508.42
GPA	3.87	3.87	3.82	3.80
Interview Decision Score	107.40	107.72	108.84	100.01
MMI (out of 20) <sup>3</sup>	14.46	15.62	10.95	12.25
Final Score <sup>3</sup>	217.42	228.14	192.55	206.75

 $<sup>^{1}\!\</sup>text{These}$  numbers are not included in the number of completed applications shown above.

Dr. Remo Panaccione Page 2 8/18/22

<sup>&</sup>lt;sup>2</sup> Does not include indigenous applicants who are guaranteed an interview.

<sup>&</sup>lt;sup>3</sup> This only includes applicants who interviewed

## Part 2 - Demographics

### Gender

Applicant Percent F / M/ O: 67.5 %/ 32.5% / 0.002%

Matriculated Applicant Percent F / M/O: 65.5 % / 34.4%/0.007%

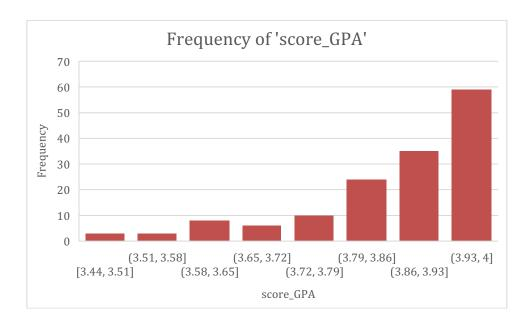
## Age

Average Age of Applicants: 28.32

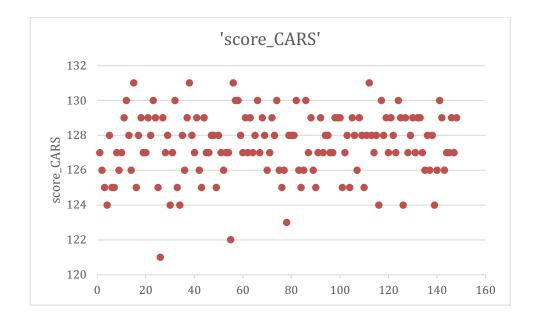
Average Age of Matriculated Applicants: 25.74

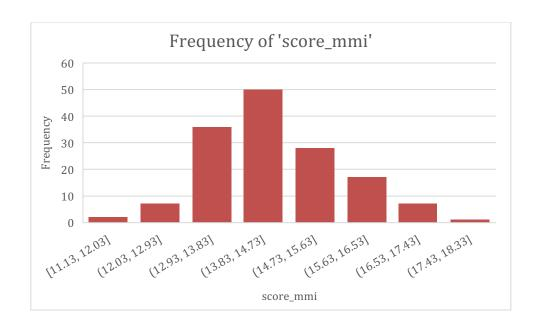
# Part 3 – Distribution of Scores in Each Area for those applicants who Matriculated.

These scores show the distribution of scores for each component of the matriculated applicants. It presents the scores for Albertans and Non-Albertans together.



Dr. Remo Panaccione Page 3 8/18/22





Dr. Remo Panaccione Page 4 8/18/22